Additional Specifications













LIFE collection

Guarantee: 2 year guarantee against any manufacturing defect.

Structure: MDF board in 18mm. Continuous wrapping in 2D / Cyclum Process.

Fronts: MDF board in 18mm. Continuous wrapping in 2D / Cyclum Process.

Handle: Metallic handle in bright chrome finish.

Drawer: Drawers made in mokka textile polylaminate coated board with

hidden total extraction and high quality runners with soft close system. Includes organiser for small items in upper drawer.

Lower drawer useful space:

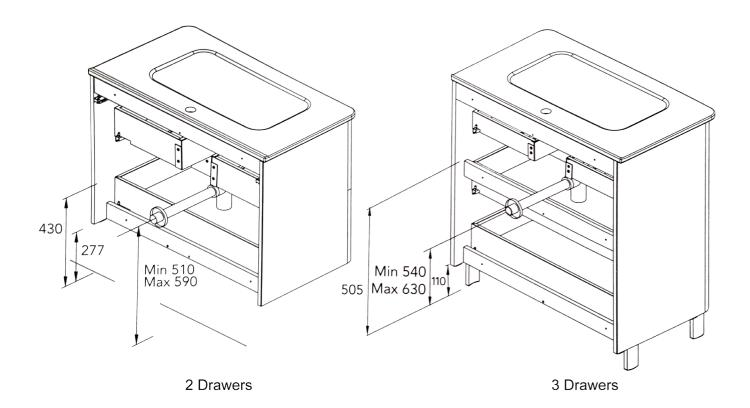
600 Unit - 510(w) x 110(h) x 325(d)mm 800 Unit - 710(w) x 110(h) x 325(d)mm 1000 Unit - 910(w) x 110(h) x 325(d)mm

Hinge: 95° opening, Ø35mm cap, easy assembly and soft close system.

Legs: Bright chrome finish with adjustable leg.

Tube Depth: Tube depth 70mm

Placement Scheme For Syphon



ONIX collection

Guarantee: 2 year guarantee against any manufacturing defect.

Structure: High gloss lacquered 16mm board and melamine 16mm board.

Fronts: High gloss lacquered 16mm board and melamine 16mm board.

Handle: Metallic handle in bright chrome finish.

Drawer: Drawers made in grey textile polylaminate coated board with

hidden partial extraction runners with soft close

system. Includes organiser for small items in upper drawer.

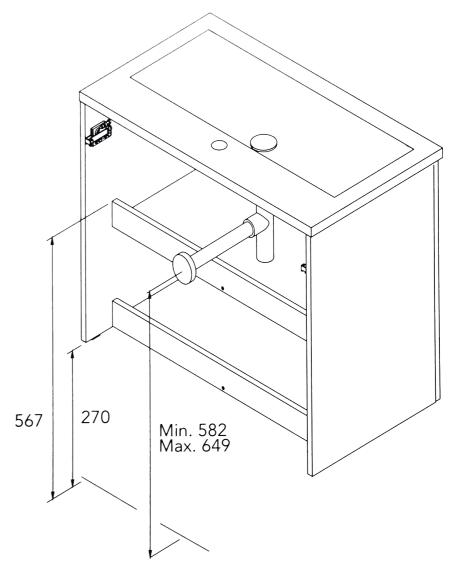
Lower drawer useful space:

600 Unit - 510(w) x 110(h) x 375(d)mm 800 Unit - 710(w) x 110(h) x 375(d)mm

Hinge: 105° opening, Ø35mm cap, easy assembly and soft close system.

Tube Depth: Tube depth 60mm

Placement Scheme For Syphon



VITALE collection

Guarantee: 2 year guarantee against any manufacturing defect.

Structure: High gloss lacquered 16mm board and wrapping foil in 3D 16mm

board.

Fronts: High gloss laquered and wrapping foil in 3D MDF board in 18mm.

Handle: Integrated in the front of the furniture.

Drawer Drawers made in grey textile polylaminate coated board with hidden partial extraction runners with soft close system. Includes

organiser for small items in upper drawer.

Depth: Lower drawer useful space:

600 Unit - 510(w) x 110(h) x 255(d)mm 800 Unit - 710(w) x 110(h) x 255(d)mm

Drawer Drawers made in grey textile polylaminate coated board with hidden partial extraction runners with soft close system. Includes

organiser for small items in upper drawer.

Depth: Lower drawer useful space:

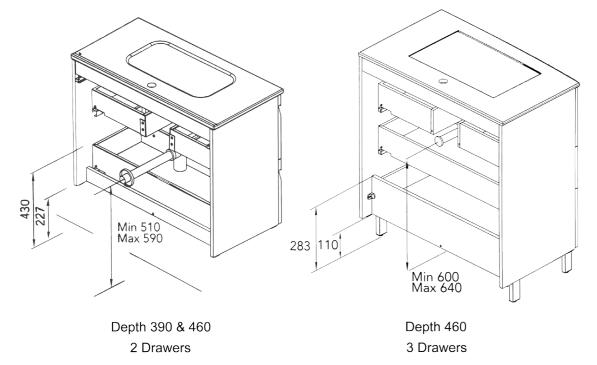
600 Unit - 510(w) x 110(h) x 325(d)mm 800 Unit - 710(w) x 110(h) x 325(d)mm 1000 Unit - 910(w) x 110(h) x 325(d)mm

Hinge: 105° opening, Ø35mm cap, easy assembly and soft close system.

Legs: Bright chrome finish with adjustable leg.

Tube Depth: Tube depth 70mm

Placement Scheme For Syphon



ELEGANCE collection

Guarantee: 2 year guarantee against any manufacturing defect.

Structure: High gloss lacquered 16mm board and texturised melamine 16mm

board.

Fronts: High gloss lacquered 16mm board and texturised melamine 16mm

board.

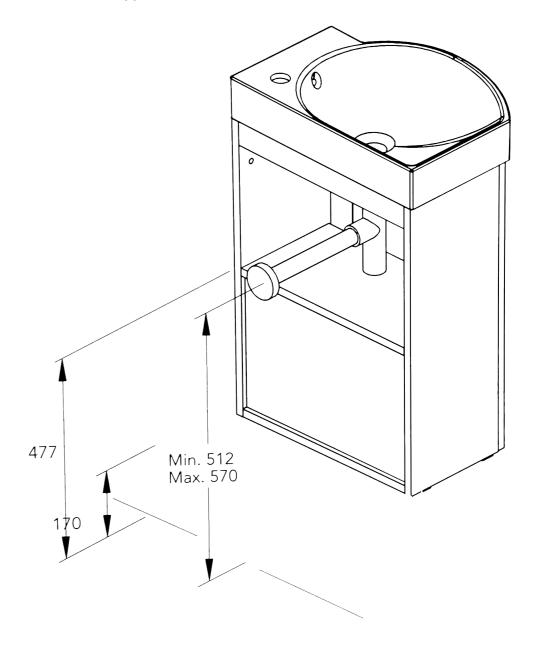
Handle: Metallic handle in bright chrome finish integrated in the door.

Mirror: Mirror made in 3mm board. Rear part with 14mm board with mirror

edges effect.

Hinge: 105° opening, Ø35mm cap, easy assembly and soft close system.

Placement Scheme For Syphon



STREET collection

Guarantee: 2 year guarantee against any manufacturing defect.

Structure: High gloss lacquered 16mm board and melamine 16mm board.

Fronts: High gloss lacquered 16mm board and melamine 16mm board.

Handle: Metallic handle in bright chrome finish.

Drawer: Board with grey polylaminated structure. With hidden total

extraction and high quality runners with soft close system.

Lower drawer useful space:

410(w) x 110(h) x 245(d)mm

Hinge: 105° opening, Ø35mm cap, easy assembly and soft close system.

Mirror: Mirror of 3mm. Rear board of 16mm.

Placement Scheme For Syphon

